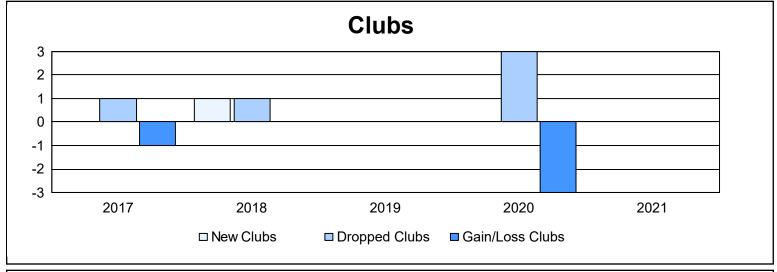
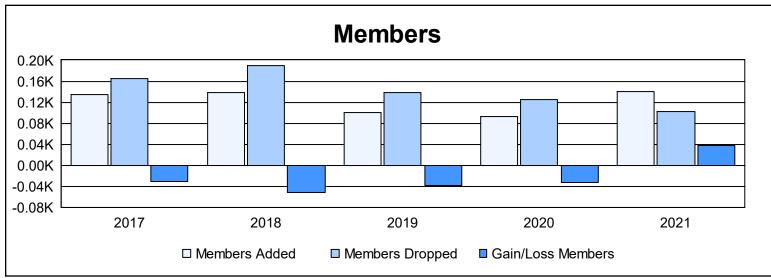
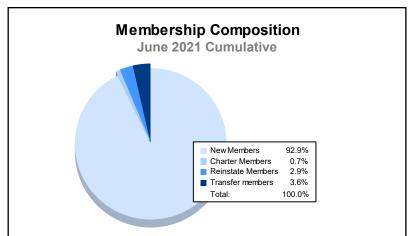
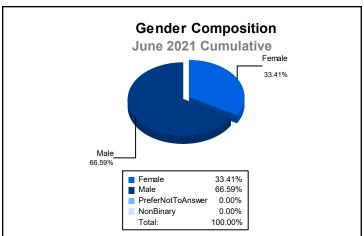
District 11 A2 As of June 2021 Cumulative

Year	New Clubs	Dropped Clubs	Gain/ Loss Clubs	New Members	Charter Members	Reinstate Members	Transfer Members	Total Member Added	Total Members Dropped	Gain/ Loss Members
2016-2017	0	1	-1	113	0	9	12	134	165	-31
2017-2018	1	1	0	84	26	10	18	138	190	-52
2018-2019	0	0	0	84	2	13	1	100	138	-38
2019-2020	0	3	-3	79	1	8	4	92	125	-33
2020-2021	0	0	0	130	1	4	5	140	103	37
Average	0	1	-1	98	6	9	8	121	144	-23









MBR0065 Page 2 of 2 5/10/2022 2:53:47AM